## Collection Statistics-Historical: Circulation Data

Create a report to gather annual circulation data by Dewey ranges and Classifications.

- 1. Go to destiny.bcps.org and log in.
- 2. In classic Destiny, select the Reports Tab

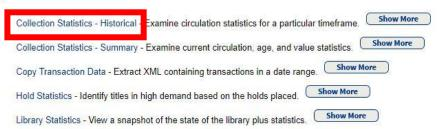


3. Select Library Reports

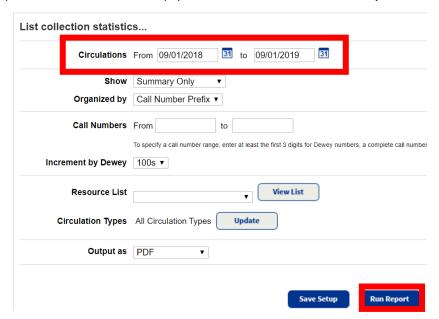


4. Under the Statistics heading, select Collection Statistics- Historical

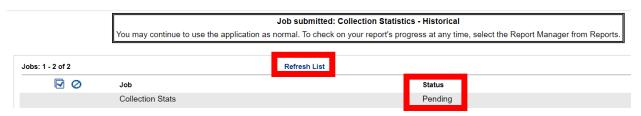
## **Statistics**



5. For last year's annual circulation data, input the dates **From: 9/01/2018 To: 9/01/2019**. Leave pre-selected items and empty fields as is, and click the **Run Report** button.



6. Click **Refresh List** until report Status of changes from **Pending** to **Completed**.



7. Click **View** once report Status shows **Completed**.



8. The **whole number** shown under **Circulations** is the **total number of circulations** during the last year. The number in brackets identifies the **percentage of total annual circulation**. Record these numbers in the designated columns for each range on the **Collection Analysis by Category** chart.

## **Collection Circulation Report**

Show Summary Only (Limited by circulation date. See the final page of the report for limiter details.)

the report for limiter details.)	
Range	Circulations
000 - 099	177 [1.32%]
100 - 199	161 [1.20%]
200 - 299	15 [0.11%]
300 - 399	500 [3.73%]
400 - 499	45 [0.34%]
500 - 599	822 [6.13%]
600 - 699	313 [2.33%]
700 - 799	577 [4.30%]
800 - 899	183 [1.36%]
900 - 999	560 [4.17%]
E	4,860 [36.22%]
F	3,400 [25.34%]
FIC	147 [1.10%]
GN	1,585 [11.81%]

## Notes:

- Call Number Prefixes: E = Everybody/Easy, F = Fiction, GN = Graphic Novels.
  - Do not count books with prefix FIC, -Fic-, or [FIC] with Fiction here, as these may include Fiction eBooks which will be counted separately using the eBook Circulation report.
- We are not analyzing data for other prefixes that may be listed (CD, DVD, PRO, SC, etc.)
- Biographies are not separated from the 900s in this report. Therefore, no numbers are needed in the # of Circulations and % of Annual Circulation columns for Biographies on the Collection Analysis by Category chart.